

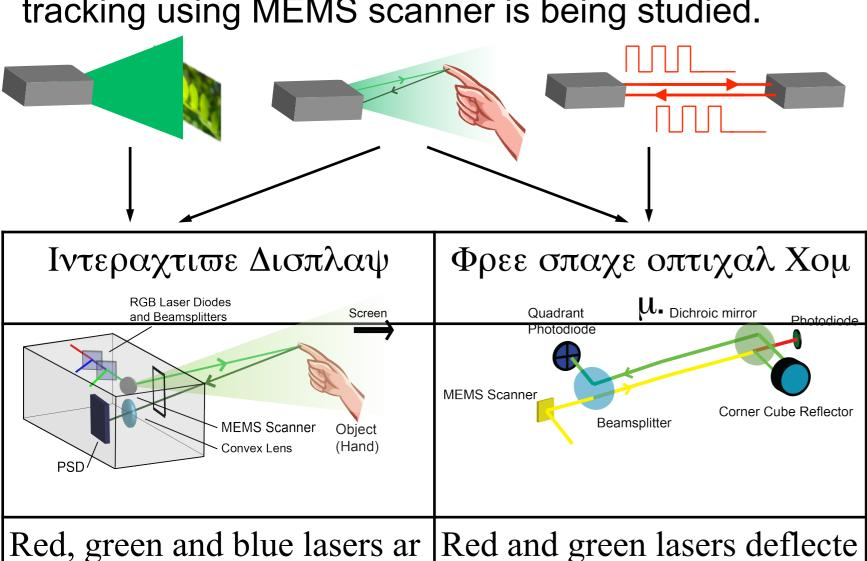
MEMS Scanner Application for Interactive Display

Sungho Jeon, Hiroshi Toshiyoshi

Using MEMS Optical Scanner, we constructed an interactive display, finding the object on the image while displaying an image for gesture-interaction. We also constructed the find & tracking system stable bidirectional free space optical communication (FSO). The laser is scanned circularly for finding the Passive Optical Terminal (PON) and tracks its movement by PID control of the scanner using the position of the reflected laser beam.

Introduction & Concept


MEMS (MicroElectro Mechanical Systems) Scanner consists of a mirror of a few milimeters and suspension actuators to tilt the mirror. Utilizing its fast speed, the scanner has been researched to display and position sensing. In this work, we enabled both the display and sensing to make an interactive display. Moreover, free space optical communication (FSO) supported by finding and tracking using MEMS scanner is being studied.



Sensitive Detector)


e combined and deflected by d by the scanner finds and tra the scanner. Scattered light i cks the POT by sensing the r s sensed by the PSD(Position eflected light. This link is to be used for bi-directional co mmunication.

esonance and vertical s | ment. tatic movement.




Horizontal actuator aim s at high speed rather t han large angle.

Scanner for horizontal r | Scanner for Static move

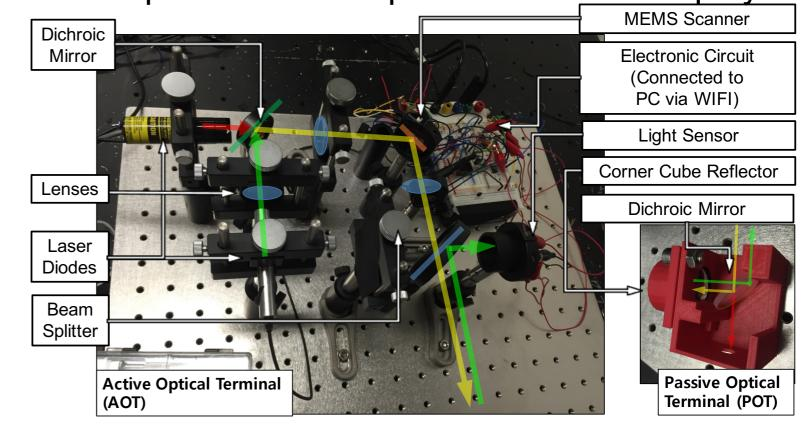


Meandering scanner m akes the angle bigger

Experimental setup



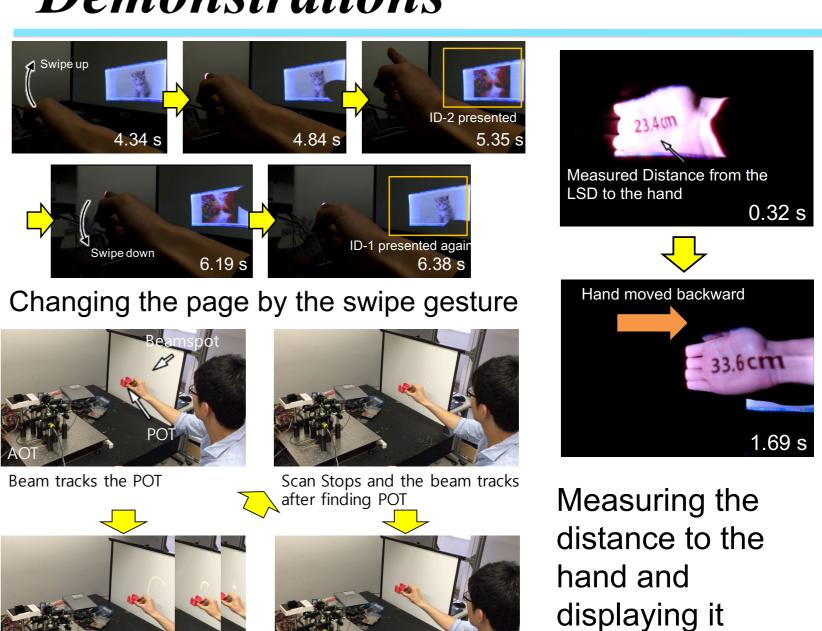
Experimental setup for Interactive Display



Experimental find and tracking system for FSO

Demonstrations

Scan starts when losing POT



Contact: jsh@iis.u-tokyo.ac.jp

The beam is following the POT